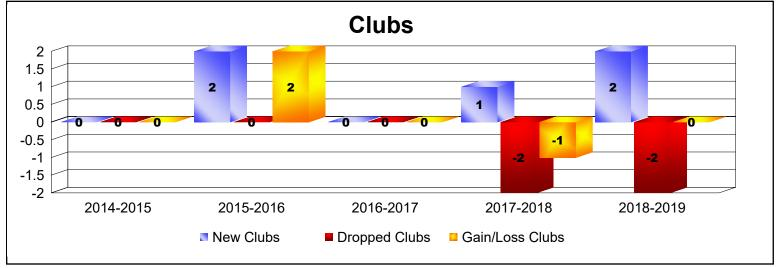
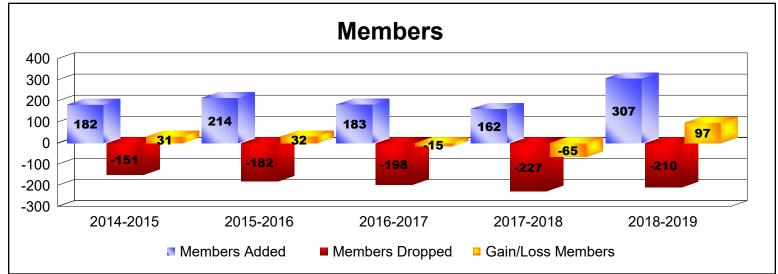
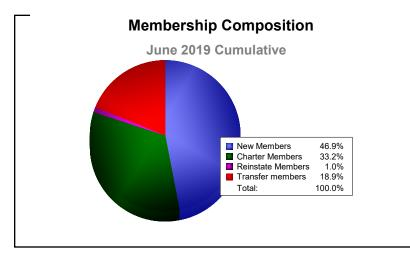
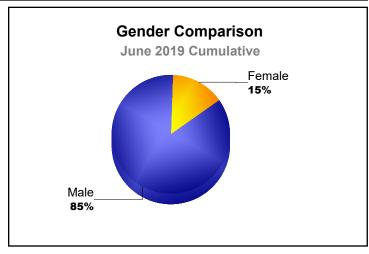
District 111BS As of June 2019 Cumulative

Year	New Clubs	Dropped Clubs	Gain/ Loss Clubs	New Members	Charter Members	Reinstate Members	Transfer Members	Total Member Added	Total Members Dropped	Gain/ Loss Members
2014-2015	0	0	0	158	0	4	20	182	-151	31
2015-2016	2	0	2	158	41	1	14	214	-182	32
2016-2017	0	0	0	164	0	3	16	183	-198	-15
2017-2018	1	-2	-1	118	21	1	22	162	-227	-65
2018-2019	2	-2	0	144	102	3	58	307	-210	97
Average	1	-1	0	148	33	2	26	210	-194	16









MBR0065 Page 1 of 1 10/23/2019 1:29:17PM